


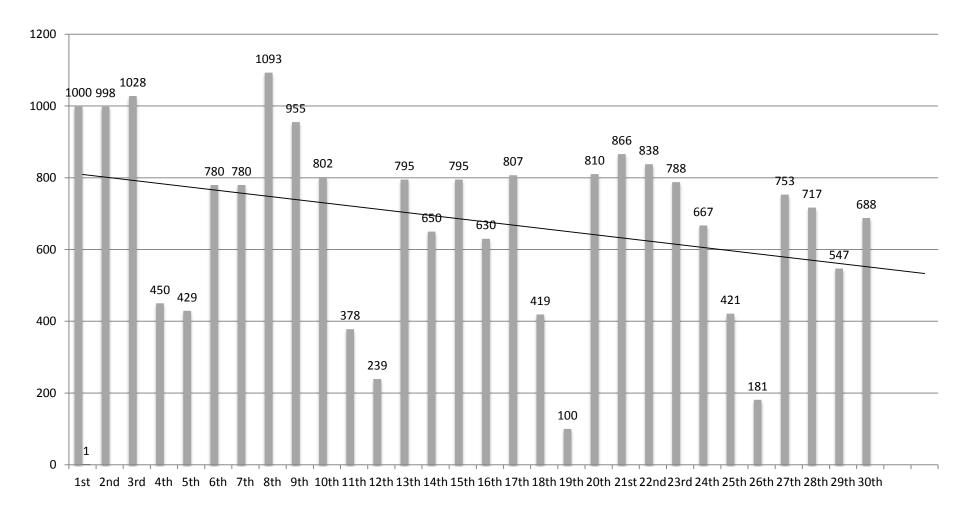
Performance Indicators
June 2016



#### **June 2016**

During the month of June there were 20,404 rentals; the third busiest month to date exceeded by June 2015 and May 2016. Rental patterns mostly affected by weather and commuting. The rental fluctuations are shown below:

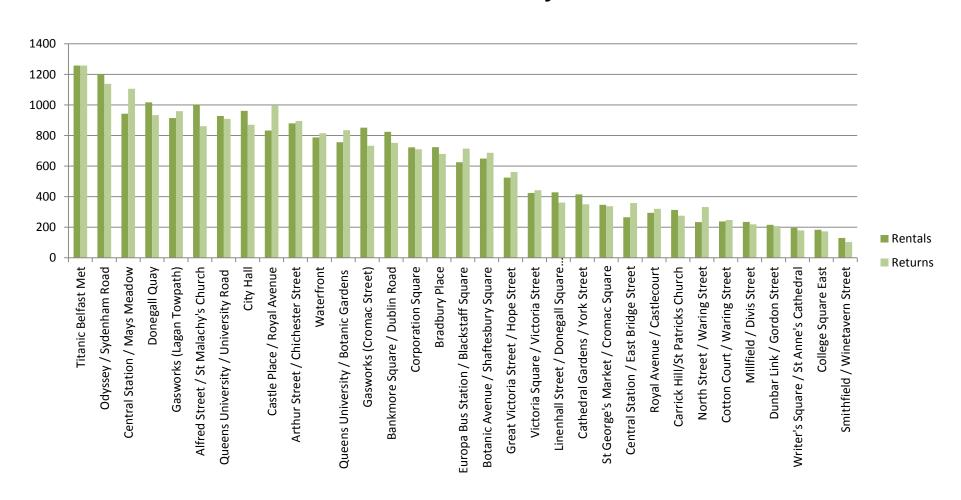
## **Daily Cycle Hires**



#### **June 2016**

The most popular stations during the month of June for renting and returning combined were 1) Titanic Belfast, 2) Odyssey, 3) Central Station Mays Meadow as shown below:

### **Rentals and Returns by Station**



### **June 2016**

The total rentals to the end of June were 237,416. The monthly fluctuations of rentals from the launch of the scheme are shown below:

# **Monthly Cycle Hires YTD**

